

DRAWN BY: Author Plot Stamp: 2/2/2024 10:37:04 AM

Checker

GENERAL ARCH PLAN NOTES CLARIFICATION IS NECESSARY IN ORDER TO DETERMINE THE INTENT OF THE CONTRACT DOCUMENTS 2. DRAWINGS NOTED AS "N.T.S" OR "NTS" ARE NOT TO SCALE 3. ALL DIMENSIONS ARE TO STRUCTURAL COLUMN LINES OR THE SURFACE OF PARTITION ASSEMBLY 5. NOTES OR DIMENSIONS NOTED AS "TYPICAL" OR "TYP." OR "TYP" SHALL APPLY TO CONDITIONS THAT ARE THE SAME OR SIMILAR THE PROJECT SITE BY THE CONTRACTOR AND REVIEWED WITH THE ARCH. BEFORE INCORPORATING DISCIPLINES AND OR MANUFACTURERS 8. REFER TO PARTITION TYPES ON A-800 SERIES SHEETS 9. ALL INTERIOR PARTITIONS THIS SHEET, EXCEPT FOR FURR-OUT PARTITIONS, SHALL BE PARTITION TYPE _____ U.N.O. ADJOIN IN THE SAME PLANE ABUT AND OR ADJOIN MASONRY WALL PARTITIONS IN THE SAME PLANE 13. ALL INTERIOR CMU OUTSIDE CORNERS SHALL HAVE BULLNOSE U.N.O. 14. ALL DOORS SHALL BE SET 6 INCHES OFF THE ADJACENT PERPENDICULAR WALL ON THE HINGE SIDE LIMITED TO CONFLICTS CONCERNING ACCESSIBILITY STANDARDS CONSTRUCTION 17. ALL FLOOR SLOPES TO FLOOR DRAINS SHALL NOT EXCEED 1:48 TO INSTALLATION OF FLOOR FINISHES 21. ALL FLOOR FINISH MATERIAL CHANGES SHALL HAVE REDUCER STRIPS **CANOPY LOCATIONS** 24. REFER TO OTHER DISCIPLINE DOCUMENTS FOR ADDITIONAL SCOPE OF WORK 19 GENERAL ARCH PLAN NOTES —NEW WALL WITH BULLET RESISTANT FIBERGLASS NEW WALL WITH BULLET RESISTANT FIBERGLASS PANELING FROM ABOVE FINISH FLOOR UP TO 8FT PANELING FROM ABOVE FINISH FLOOR UP TO 8FT —WALL MOUNTED ILLUMINATED EXIT SIGN WITH BATTERY BACKUP COVER NEW 5/8" GYP. BOARD, TAPED, FLOATED

AND PAINTED TO MATCH WALLS— COVER NEW 5/8" GYP. BOARD, TAPED, FLOATED CEILING-AND PAINTED TO MATCH WALLS-4" RUBBER BASE— —4" RUBBER BASE NEW FLOOR SLAB NEW DOOR AND FRAME NEW DOOR AND FRAME NEW DOOR AND FRAME NEW DOOR AND FRAME 1 INTERIOR ELEVATION
1/2" = 1'-0" 2 INTERIOR ELEVATION
1/2" = 1'-0"

CHECKED BY:

Plot Stamp: 2/2/2024 10:37:57 AM

DRAWN BY:

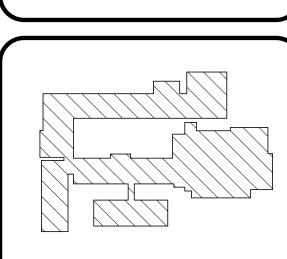
Checker

Author


- 1. DO NOT SCALE DRAWINGS, WRITTEN DIMENSIONS TAKE PRECEDENCE, CONTACT ARCH IF
- 4. FIELD VERIFY ALL DIMENSIONS AND EXISTING CONDITIONS BEFORE COMMENCING WORK. NOTIFY ARCH. OF ANY DISCREPANCIES PRIOR TO PROCEEDING WITH AFFECTED WORK
- 6. DIMENSIONS NOTED AS "FIELD VERIFY" OR "V.I.F." OR "VIF" SHALL BE MEASURED AND CONFIRMED AT
- 7. DIMENSIONS NOTED AS "CLEAR" OR "CLEAR INSIDE" REQUIRE SPECIFIC COORDINATION AMONG
- 10. ALL INTERIOR FURR-OUT PARTITIONS THIS SHEET SHALL BE PARTITION TYPE ______ U.N.O. 11. ALIGN FINISHED FACE OF WALLS WHERE WALL PARTITIONS OF DIFFERING THICKNESS ABUT AND OR
- 12. PROVIDE AND INSTALL CONT. REVEAL TRIM AT JOINT WHERE GYPSUM BOARD WALL PARTITIONS
- OF THE DOOR U.N.O., NOTIFY ARCH. OF ANY DOOR-RELATED CONFLICTS, INCLUDING BUT NOT 15. ALL DOOR THRESHOLDS AT ALL EXTERIOR DOORS SHALL BE SET IN FULL BED OF SEALANT 16. COORD. ALL ROOF DRAIN LEADER LOCATIONS WITH FLOOR PLAN PRIOR TO FLOOR SLAB
- 18. PROVIDE AND INSTALL SELF-LEVELING UNDERLAYMENT WHERE UNEVEN FLOOR SLAB EXISTS PRIOR 19. COORD. HOUSEKEEPING PAD LOCATIONS AND DIMENSIONS WITH EQUIPMENT TO BE INSTALLED
- 20. ALL FLOOR FINISH CHANGES SHALL OCCUR AT THE CENTERLINE OF DOORS U.N.O. 22. ALL REQUIRED ACCESSIBLE CLEARANCES FOR ALL ITEMS, INCLUDING BUT NOT LIMITED TO ALL COUNTER TOPS, ALL PLUMBING FIXTURES, ALL DRINKING FOUNTAINS, ALL ELECTRIC WATER
- COOLERS, ALL LAVATORIES, ALL URINALS, ALL TOILETS SHALL BE STRICTLY ENFORCED 23. APPLY BITUMINOUS COATING TO ALL CONCEALED STRUCTURAL STEEL MEMBERS AT ALL EXTERIOR



ARCHITECT 601 N.W. Loop 410, Suite 400 San Antonio, TX 78216 210-829-0123 P 210-829-0578 F TX Firm: BR 1608 CIVIL CONSULTANT NAME



NORTH: PLAN TRUE KEY PLAN



| | CL KARNES J U | IENT JNOR HIGH | | |
|--------------------|-------------------------|-------------------|---------------------------|--|
| DATE 2023/01/17 | | | PROJECT NUMBER P2104600AR | |
| DR | AWING HISTORY | | | |
| No. | Descrip | Description | | |
| | | | | |
| | | | | |
| | | | | |
| | | | | |
| | | | | |
| | | | | |
| | 1 | | 1 | |
| BU | ILDING NUMBER | | | |
| | | | | |

SECURITY **VESTIBULES -INTERIORS**

4" WIDE BATTEN STRIP AT EACH

ARMORCORE CULLET RESISTANT PANEL-

STEEL OR WOOD STUDS AS

ARMORCORE SEAM-

DRYWALL/MILLWORK AS SPEC'D-

OFFSET FROM ARMORCORE PANEL-

DRYWALL/MILLWORK, SEAM TO BE PLACED

I. DO NOT SCALE DRAWINGS, WRITTEN DIMENSIONS TAKE PRECEDENCE, CONTACT ARCH IF

CLARIFICATION IS NECESSARY IN ORDER TO DETERMINE THE INTENT OF THE CONTRACT

. DRAWINGS NOTED AS "N.T.S" OR "NTS" ARE NOT TO SCALE 3. ALL DIMENSIONS ARE TO STRUCTURAL COLUMN LINES OR THE SURFACE OF PARTITION ASSEMBLY

4. FIELD VERIFY ALL DIMENSIONS AND EXISTING CONDITIONS BEFORE COMMENCING WORK. NOTIFY

ARCH. OF ANY DISCREPANCIES PRIOR TO PROCEEDING WITH AFFECTED WORK 5. NOTES OR DIMENSIONS NOTED AS "TYPICAL" OR "TYP." OR "TYP" SHALL APPLY TO CONDITIONS THAT ARE THE SAME OR SIMILAR 6. DIMENSIONS NOTED AS "FIELD VERIFY" OR "V.I.F." OR "VIF" SHALL BE MEASURED AND CONFIRMED AT

THE PROJECT SITE BY THE CONTRACTOR AND REVIEWED WITH THE ARCH. BEFORE INCORPORATING DIMENSIONS NOTED AS "CLEAR" OR "CLEAR INSIDE" REQUIRE SPECIFIC COORDINATION AMONG

DISCIPLINES AND OR MANUFACTURERS 8. REFER TO PARTITION TYPES ON A-800 SERIES SHEETS

CONSTRUCTION

9. ALL INTERIOR PARTITIONS THIS SHEET, EXCEPT FOR FURR-OUT PARTITIONS, SHALL BE PARTITION 10. ALL INTERIOR FURR-OUT PARTITIONS THIS SHEET SHALL BE PARTITION TYPE ______ U.N.O. 11. ALIGN FINISHED FACE OF WALLS WHERE WALL PARTITIONS OF DIFFERING THICKNESS ABUT AND OR ADJOIN IN THE SAME PLANE

12. PROVIDE AND INSTALL CONT. REVEAL TRIM AT JOINT WHERE GYPSUM BOARD WALL PARTITIONS ABUT AND OR ADJOIN MASONRY WALL PARTITIONS IN THE SAME PLANE 13. ALL INTERIOR CMU OUTSIDE CORNERS SHALL HAVE BULLNOSE U.N.O. 14. ALL DOORS SHALL BE SET 6 INCHES OFF THE ADJACENT PERPENDICULAR WALL ON THE HINGE SIDE

OF THE DOOR U.N.O., NOTIFY ARCH. OF ANY DOOR-RELATED CONFLICTS, INCLUDING BUT NOT LIMITED TO CONFLICTS CONCERNING ACCESSIBILITY STANDARDS 15. ALL DOOR THRESHOLDS AT ALL EXTERIOR DOORS SHALL BE SET IN FULL BED OF SEALANT 16. COORD. ALL ROOF DRAIN LEADER LOCATIONS WITH FLOOR PLAN PRIOR TO FLOOR SLAB


17. ALL FLOOR SLOPES TO FLOOR DRAINS SHALL NOT EXCEED 1:48 18. PROVIDE AND INSTALL SELF-LEVELING UNDERLAYMENT WHERE UNEVEN FLOOR SLAB EXISTS PRIOR TO INSTALLATION OF FLOOR FINISHES 19. COORD. HOUSEKEEPING PAD LOCATIONS AND DIMENSIONS WITH EQUIPMENT TO BE INSTALLED

20. ALL FLOOR FINISH CHANGES SHALL OCCUR AT THE CENTERLINE OF DOORS U.N.O. 21. ALL FLOOR FINISH MATERIAL CHANGES SHALL HAVE REDUCER STRIPS 22. ALL REQUIRED ACCESSIBLE CLEARANCES FOR ALL ITEMS, INCLUDING BUT NOT LIMITED TO ALL COUNTER TOPS, ALL PLUMBING FIXTURES, ALL DRINKING FOUNTAINS, ALL ELECTRIC WATER

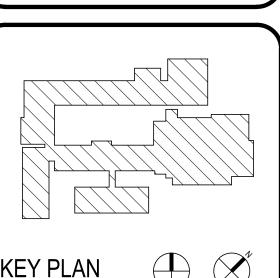
COOLERS, ALL LAVATORIES, ALL URINALS, ALL TOILETS SHALL BE STRICTLY ENFORCED 23. APPLY BITUMINOUS COATING TO ALL CONCEALED STRUCTURAL STEEL MEMBERS AT ALL EXTERIOR CANOPY LOCATIONS 24. REFER TO OTHER DISCIPLINE DOCUMENTS FOR ADDITIONAL SCOPE OF WORK


19 GENERAL ARCH PLAN NOTES

SAN ANTONIO 601 N.W. Loop 410, Suite 400 San Antonio, TX 78216 210-829-0123 P 210-829-0578 F TX Firm: BR 1608 CIVIL CONSULTANT NAME





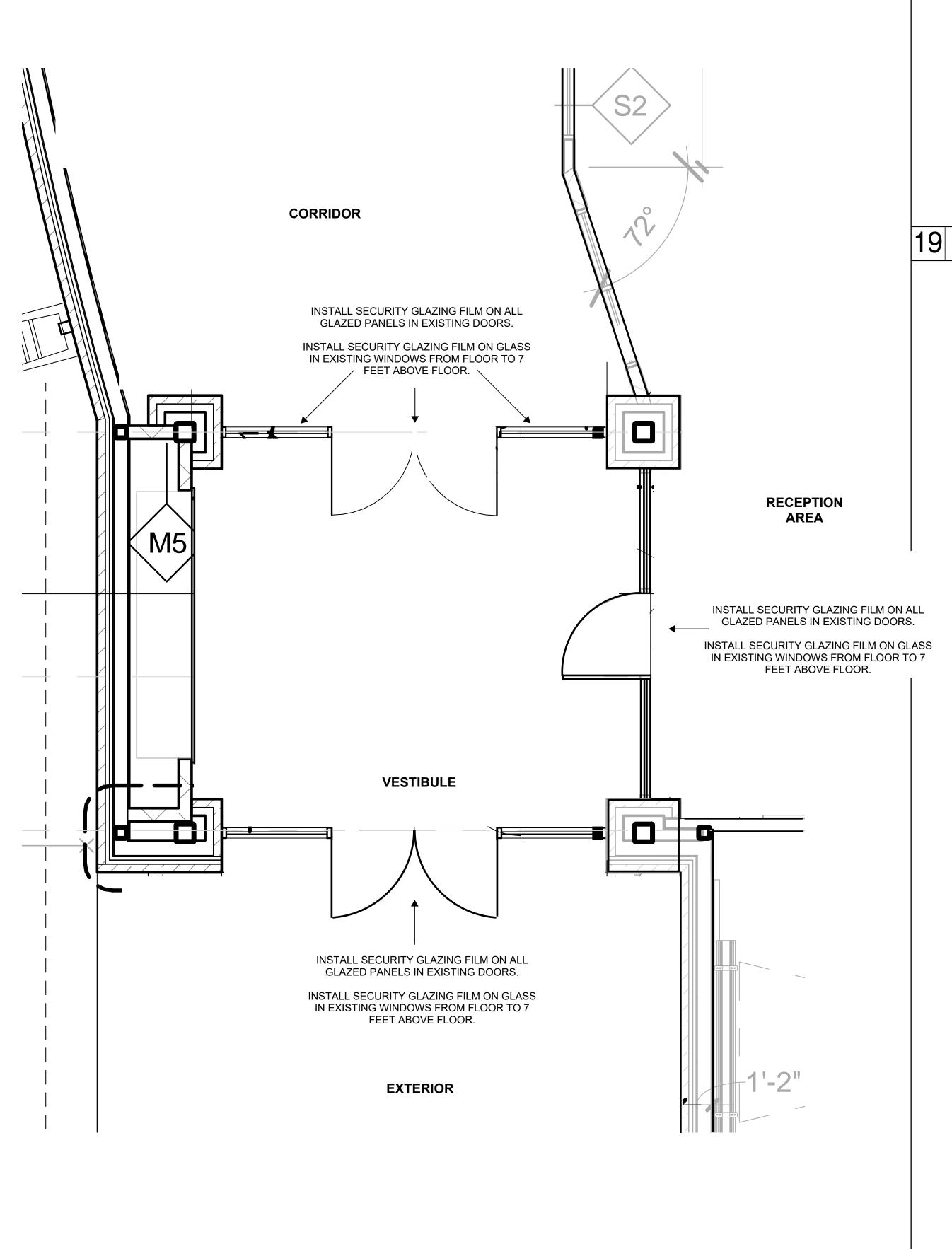




NORTH: PLAN TRUE

| | | IENT | | |
|--------------------|---------------|-----------|---------------------------|--|
| | KARNES JU | JNOR HIGH | | |
| DATE 2023/01/17 | | | PROJECT NUMBER P2104600AR | |
| DRA | AWING HISTORY | | | |
| No. | Description | | Date | |
| | | | | |
| | | | | |
| | | | | |
| | | | | |
| | | | | |
| | | | | |
| | | | | |
| BUI | LDING NUMBER | | | |
| | | | | |
| | | | | |
| | | | | |

VESTIBULE UPGRADE **CONCEPT PLANS**



2 KARNES ISD - HIGH SCHOOL - VESTIBULE CONCEPT PLAN 3/8" = 1'-0"

CHECKED BY: DRAWN BY: Author Plot Stamp:

3 KARNES ISD - PRIMARY SCHOOL - VESTIBULE CONCEPT PLAN 3/8" = 1'-0"

GENERAL ARCH PLAN NOTES

- 1. DO NOT SCALE DRAWINGS, WRITTEN DIMENSIONS TAKE PRECEDENCE, CONTACT ARCH IF
 - 2. DRAWINGS NOTED AS "N.T.S" OR "NTS" ARE NOT TO SCALE
- 3. ALL DIMENSIONS ARE TO STRUCTURAL COLUMN LINES OR THE SURFACE OF PARTITION ASSEMBLY
- 4. FIELD VERIFY ALL DIMENSIONS AND EXISTING CONDITIONS BEFORE COMMENCING WORK. NOTIFY ARCH. OF ANY DISCREPANCIES PRIOR TO PROCEEDING WITH AFFECTED WORK
 - 5. NOTES OR DIMENSIONS NOTED AS "TYPICAL" OR "TYP." OR "TYP" SHALL APPLY TO CONDITIONS THAT 6. DIMENSIONS NOTED AS "FIELD VERIFY" OR "V.I.F." OR "VIF" SHALL BE MEASURED AND CONFIRMED AT
- 7. DIMENSIONS NOTED AS "CLEAR" OR "CLEAR INSIDE" REQUIRE SPECIFIC COORDINATION AMONG
- DISCIPLINES AND OR MANUFACTURERS 8. REFER TO PARTITION TYPES ON A-800 SERIES SHEETS
- 9. ALL INTERIOR PARTITIONS THIS SHEET, EXCEPT FOR FURR-OUT PARTITIONS, SHALL BE PARTITION
- 11. ALIGN FINISHED FACE OF WALLS WHERE WALL PARTITIONS OF DIFFERING THICKNESS ABUT AND OR 12. PROVIDE AND INSTALL CONT. REVEAL TRIM AT JOINT WHERE GYPSUM BOARD WALL PARTITIONS ABUT AND OR ADJOIN MASONRY WALL PARTITIONS IN THE SAME PLANE
- 14. ALL DOORS SHALL BE SET 6 INCHES OFF THE ADJACENT PERPENDICULAR WALL ON THE HINGE SIDE OF THE DOOR U.N.O., NOTIFY ARCH. OF ANY DOOR-RELATED CONFLICTS, INCLUDING BUT NOT LIMITED TO CONFLICTS CONCERNING ACCESSIBILITY STANDARDS 15. ALL DOOR THRESHOLDS AT ALL EXTERIOR DOORS SHALL BE SET IN FULL BED OF SEALANT
- 16. COORD. ALL ROOF DRAIN LEADER LOCATIONS WITH FLOOR PLAN PRIOR TO FLOOR SLAB 17. ALL FLOOR SLOPES TO FLOOR DRAINS SHALL NOT EXCEED 1:48 18. PROVIDE AND INSTALL SELF-LEVELING UNDERLAYMENT WHERE UNEVEN FLOOR SLAB EXISTS PRIOR
- TO INSTALLATION OF FLOOR FINISHES 19. COORD. HOUSEKEEPING PAD LOCATIONS AND DIMENSIONS WITH EQUIPMENT TO BE INSTALLED 20. ALL FLOOR FINISH CHANGES SHALL OCCUR AT THE CENTERLINE OF DOORS U.N.O.
- 22. ALL REQUIRED ACCESSIBLE CLEARANCES FOR ALL ITEMS, INCLUDING BUT NOT LIMITED TO ALL COUNTER TOPS, ALL PLUMBING FIXTURES, ALL DRINKING FOUNTAINS, ALL ELECTRIC WATER COOLERS, ALL LAVATORIES, ALL URINALS, ALL TOILETS SHALL BE STRICTLY ENFORCED 23. APPLY BITUMINOUS COATING TO ALL CONCEALED STRUCTURAL STEEL MEMBERS AT ALL EXTERIOR

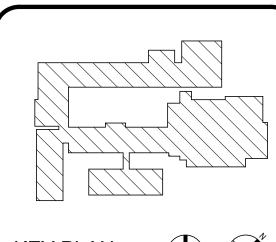
24. REFER TO OTHER DISCIPLINE DOCUMENTS FOR ADDITIONAL SCOPE OF WORK

19 GENERAL ARCH PLAN NOTES




SAN ANTONIO 601 N.W. Loop 410, Suite 400 San Antonio, TX 78216 210-829-0123 P 210-829-0578 F TX Firm: BR 1608 CONSULTANT NAME









| | | JENT JNOR HIGH | |
|-----|----------------|-------------------|-----------|
| | DATE | | CT NUMBER |
| | 2023/01/17 | P2104600AR | |
| DR | AWING HISTORY | | |
| No. | Descrip | Description | |
| | | | |
| | | | |
| | | | |
| | | | |
| | | | |
| | | | |
| | | | |
| BU | IILDING NUMBER | | |
| | | | |
| | | | |

VESTIBULE UPGRADE **CONCEPT PLANS**

CHECKED BY:
Checker
DRAWN BY:
Author
Plot Stamp:
3/15/2023 11:55:51 AM